Adore Shaker Card





Supplies:

Jillibean Adore Him stamp and die set


Gingerbread cards

Gingerbread windows

Shaker beads, Prills, or Diamond Dust









Place folded card on stamp positioner. Insert stamp in opening. Close lid to adhere stamp.







Fold card opening to the back and secure in stamp platform once again. Ink and stamp image.



Turn card back to the front and stamp message. Open card and drop window plastic in opening. Add a small scoop of beads or Prills.

Peel adhesive on window and simply close card to adhere. The window bubble will be on the inside of the card and show through the opening in the front. Add die cut star to front.



Other Shaker designs available.